# Presentation of the ISRD3 study



Faculty of Law University of Zagreb Max Planck Partner Group 'Balkan Criminology'



Max Planck Society



### ISRD3 CROATIA 1<sup>ST</sup> RESULTS FOR VARAŽDIN

Assistant Professor Dr. Anna-Maria Getoš, Head of the Max Planck Partner Group • a.getos@balkan-criminology.eu

Ms Reana Bezić Administrative Assistant • r.bezic@balkan-criminology.eu

### PRESENTATION OVERVIEW

- about the ISRD and the ISRD3 study
- conducting the ISRD3 study in Croatia
  - financing, questionnaire, sampling, organisation, implementation
  - experiences from Varaždin and Zagreb
- 1<sup>st</sup> results for Varaždin
  - demographic characteristics, family and school
  - victimisation
  - deviant and delinquent behaviour
  - substance usage
- discussion with participants

### THE ISRD STUDY about

- city based two cities (sample is not national)
  - IRSD1 1990-1991 in 13 states
  - IRSD2 2005-2007 in 31 states
  - IRSD3 2013-2014 in around 50 states
- two main study aims:
- 1. to note and compare differences, similarities and tendencies in delinquent behaviour and victimisations among states
- to examine and verify theoretical questions related to juvenile delinquency and victimization while maintaining relevance for needs of policy making

### **THE ISRD3 STUDY** about and financing

- about the ISRD3 study
  - international (around 50 states worldwide)
  - data for Croatia is being collected for the first time
  - enhanced IRSD questionnaire
  - completion of data collection end of 2014
- financing of ISRD3 study
  - common funding is not provided
  - funds for some countries from the region (Bosnia and Herzegovina, Serbia, Kosovo...)

### **THE ISRD3 STUDY** Modul Overview

- 1. Background
- 2. Family
- 3. School
- 4. Victimization
- 5. Leisure
- 6. Attitude

7. Offending 8. Substance use 9. Norm transmission/morality 10. Attitude towards police 11. Gangs

### THE ISRD3 STUDY IN CROATIA financing and support

- Varaždin County, Administrative Department for Education, Culture and Sport, Head of the Department, mr.sc. Miroslav Hudek
- City of Varaždin, Administrative Department for Social Activities, based on the Conclusion of Mayor Mr. Goran Habuš
- Zagreb Law Faculty
  - Dean's Office
  - Colleagues from the Social Work Study Centre: prof. dr. sc. Marina Ajduković, prof. dr. sc. Ivan Rimac and Ms. Jelena Ogresta
- Max Planck Partner Group
- research volunteers (Ms. Vido, Ms. Antolčić, Ms. Bezić and doc.dr.sc. Getoš)
- student volunteers (62 seminar students: 31 VŽ; 31 ZG + 51 ZG)

### THE ISRD3 STUDY IN CROATIA questionairre and consent

- common English questionnaire for all the ISRD3 participants
- Croatian version of the ISRD3 questionnaire
  - translation and back-translation
  - harmonization with translations from the region
  - verification in the target group
- Code of Ethics in Research involving Children
- approval of the Ministry of Science from 26 March 2013
- consent of school principals
- active parental consent

### THE ISRD3 STUDY IN CROATIA sampling

- choice of 2 cities → Varaždin (vicinity) and Zagreb
- Varaždin
  - all primary schools and 3 secondary schools
  - consent of school principals, parents and participants
- Zagreb
  - overlapping with the BECAN study (Balkan Epidemiological Study on Child Abuse and Neglect: <u>www.becan.eu</u>)
  - random choice of primary and secondary schools (without BECAN schools)
  - consent of school principals, parents and participants

### THE ISRD3 STUDY IN CROATIA organization of and conducting the study

- organization of the study
  - contact with local governments
  - notice and inquiry to school principals
  - obtaining consent (schools and parents)
  - copying and distribution of the questionnaires
  - time slots for surveying
- conducting the study
  - student volunteers
  - pedagogues and teachers

### **THE ISRD3 STUDY IN CROATIA** experiences from Varaždin and Zagreb

### City of Varaždin

- central contact point for primary schools
- coordination and support

### Varaždin County

- central contact point for secondary schools
- coordination and support
- City of Zagreb poor support
- Zagreb primary and secondary schools low response rate

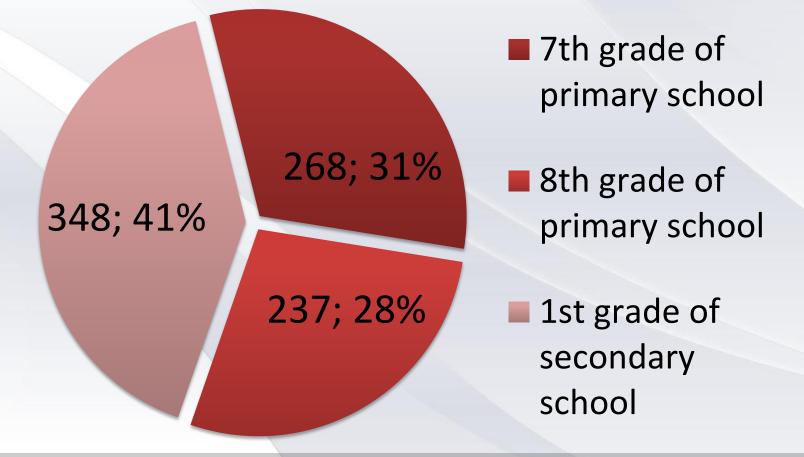
### **THE ISRD3 STUDY IN CROATIA** total sample and 2nd survey in Zagreb

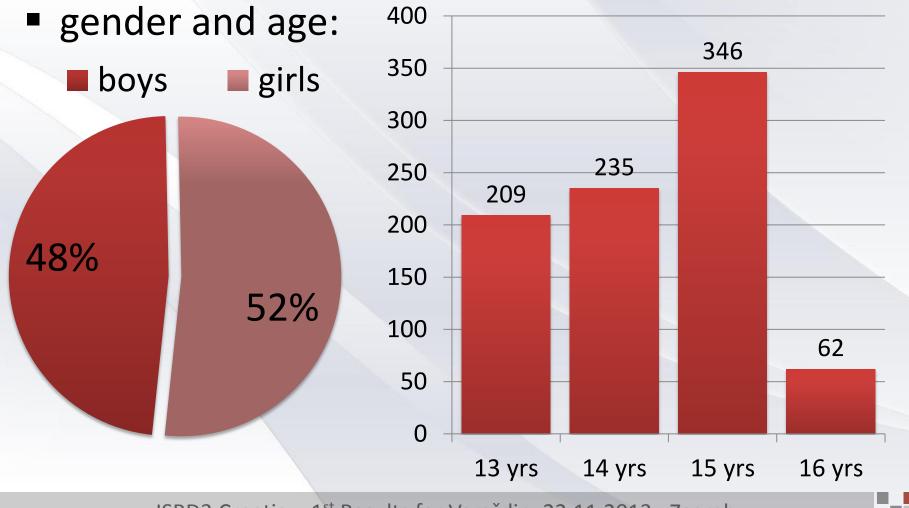
- 1207 respondents (853 Varaždin; 354 Zagreb)
- end of 2013, 2<sup>nd</sup> sweep of the Zagreb survey
  - → Primary schools:
    Tina Ujevića
    Špansko Oranice
    I. Dugave
    Jordanovac
    Horvati

→ Secondary schools:
 XII. Gimnazija
 IV. Gimnazija
 Prirodoslovna škola V. Preloga

 consent of school principals and organization of the 2nd round of the survey in Zagreb

total sample (853) and distribution by grade:



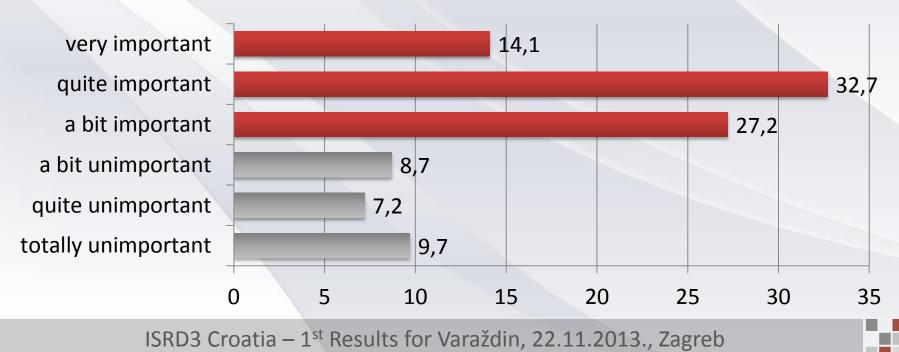


- origin: majority of children (98%) and parents born in the Republic of Croatia (mothers 93%; fathers 92,4%)
- native language: Croatian (98,9%)
- nationality: Croatian (99,2%)
- family status/participation in upbringing:
  - father and mother → 92,6%
  - only one parent  $\rightarrow$  6,3%
- employment of parents: mothers 82,6%, fathers 81,5%
- family source of income: salary (95,1%)

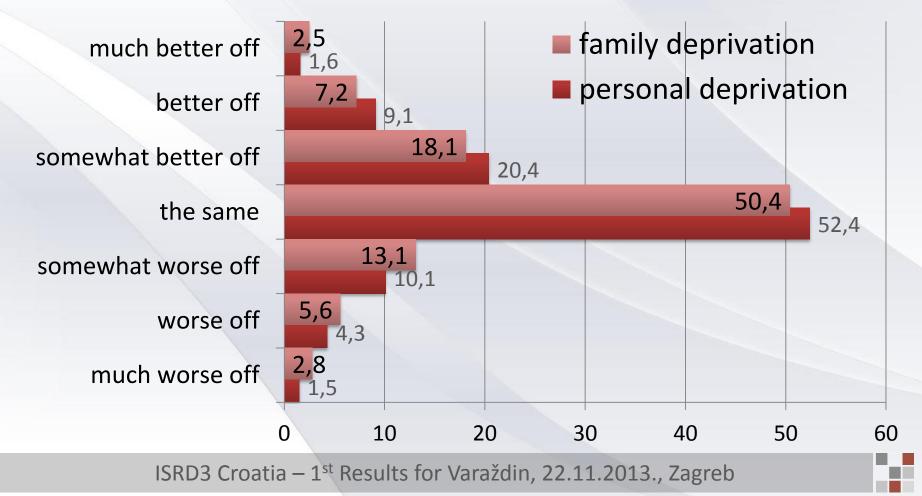
### religious affilation:

- Roman Catholics 88,6%
- Atheists or Agnostics 9%

### the importance of religion in everyday life (%):



perception of personal and family deprivation (%):



### **FIRST RESULTS FOR VARAŽDIN** family – Parental Control Scale

there are different dimensions of parental supervision

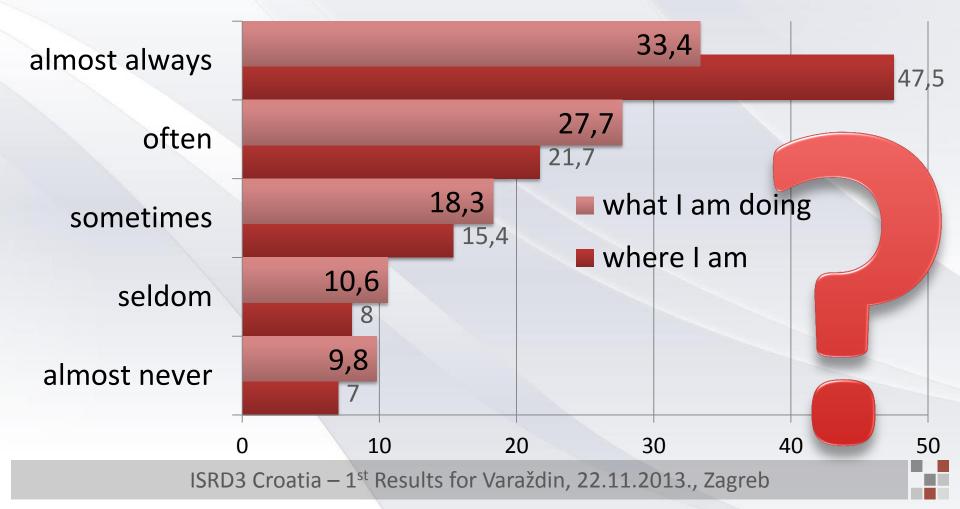
- objective indicators, but also subjective perception of children
- we are interested in possible correlations with delinquent behaviour
- Parental Control Scale consists out of 3 subscales:
- Parental Knowledge Scale
- Child Disclosure Scale
- Parental Supervision Scale seeks to capture the degree of parental active interest in the children's activities

### **FIRST RESULTS FOR VARAŽDIN** family – Parental Knowledge Scale

- parents know where their children are and what they are doing (%):
  almost always
  often
- 21,9 sometimes 10,7 what I am doing 31,3 seldom 4,5 where I am 31,5 almost never 1,3 10 20 30 40 50 60

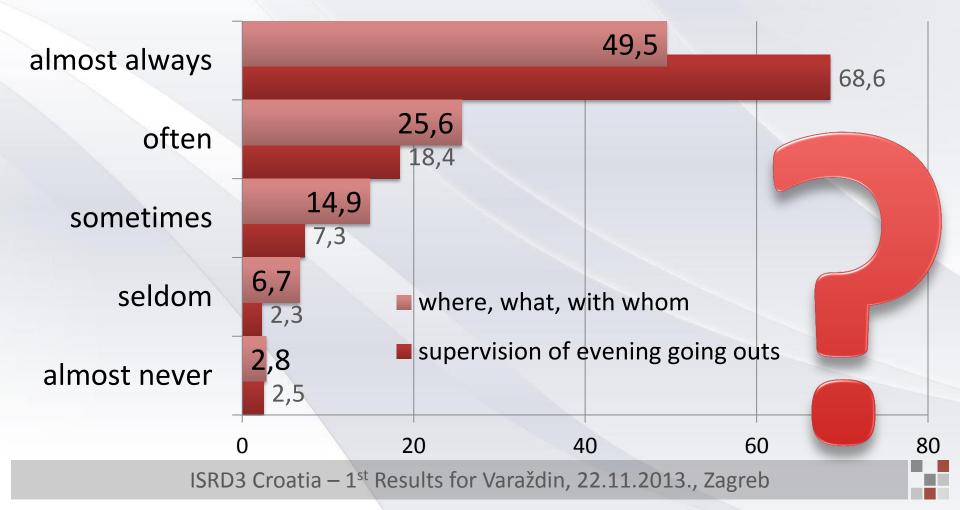
### **FIRST RESULTS FOR VARAŽDIN** family – Child Disclosure Scale

children tell parents where they are and what they are doing (%):



### **FIRST RESULTS FOR VARAŽDIN** family – Parental Supervision Scale

parents ask what I did, where I went, who I spent time with (%):



### **FIRST RESULTS FOR VARAŽDIN** Family – Parental Control Scale

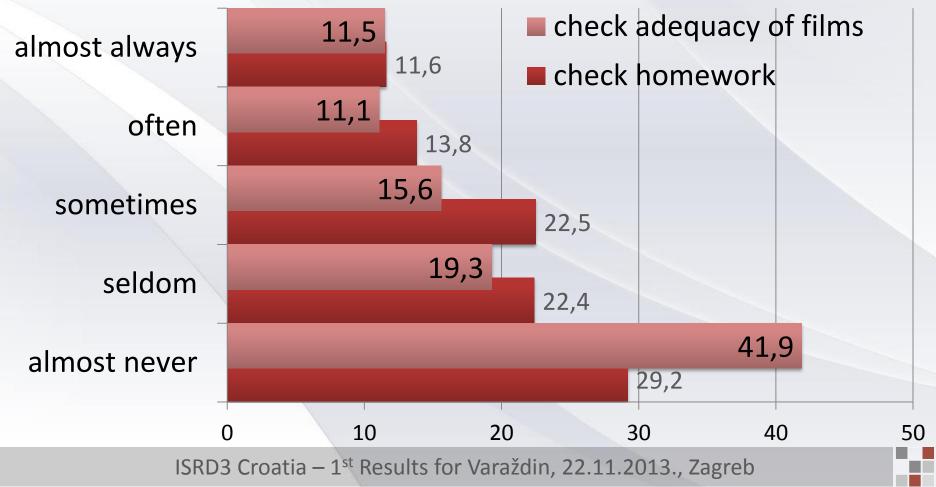
- Parents know where children are and what they do Parental Knowledge Scale - opposite trend
- Children tell parents where they are and what they do Child Disclosure Scale - overlapping trend
- Parents ask what/where/with whom and supervise going outs

Parental Supervision Scale - overlapping trend

### Possible solutions

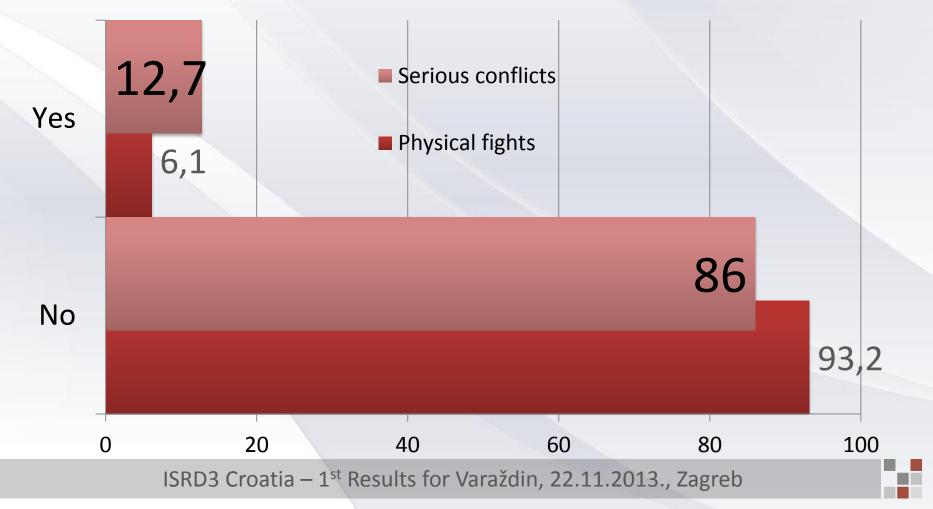
### **FIRST RESULTS FOR VARAŽDIN** family – Parental Control Scale

parents check I only watch films/DVDs allowed for my age-group and whether I have done my homework (%):




### **FIRST RESULTS FOR VARAŽDIN** family – Family Conflicts Scale

physical fights and repeted serious conflicts between parents (%):

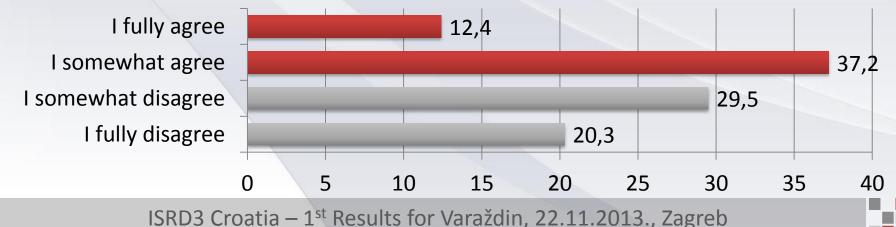


### FIRST RESULTS FOR VARAŽDIN school – attachment to school

#### if I had to move I would miss my school (%):



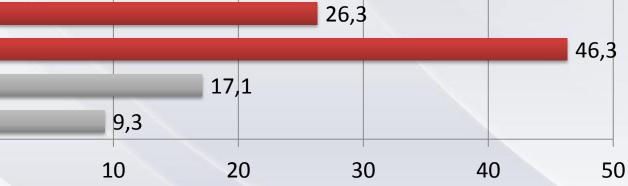
#### most mornings I like going to school (%):



### FIRST RESULTS FOR VARAŽDIN school – attachment to school

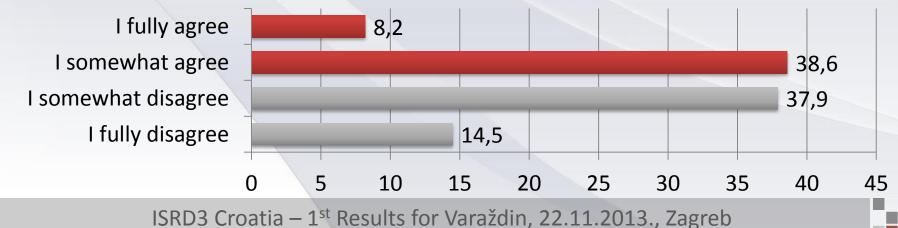
### I like my school (%):

I fully agree I somewhat agree I somewhat disagree I fully disagree



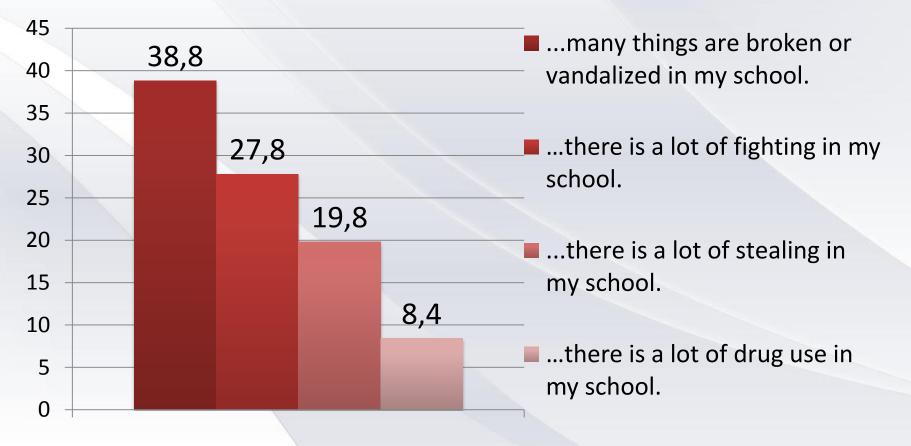
#### our classes are interesting (%):

0



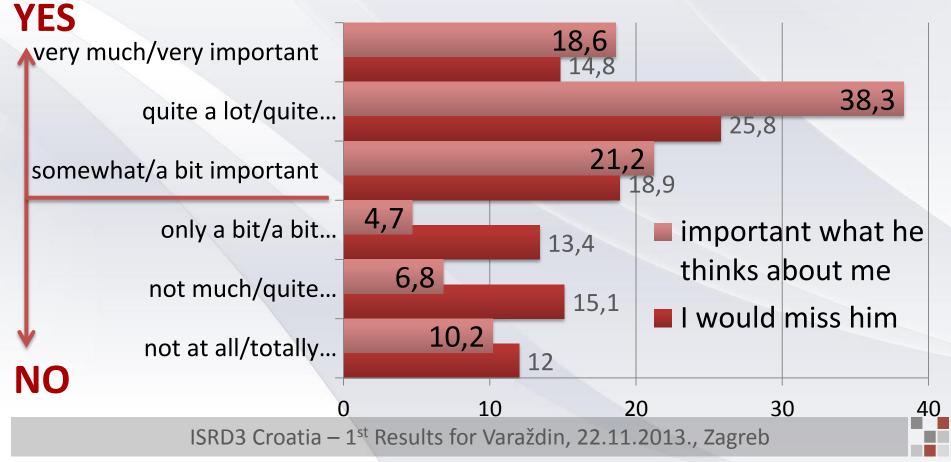
### **FIRST RESULTS FOR VARAŽDIN** school – disorganization in school

I fully or somewhat agree... (%):



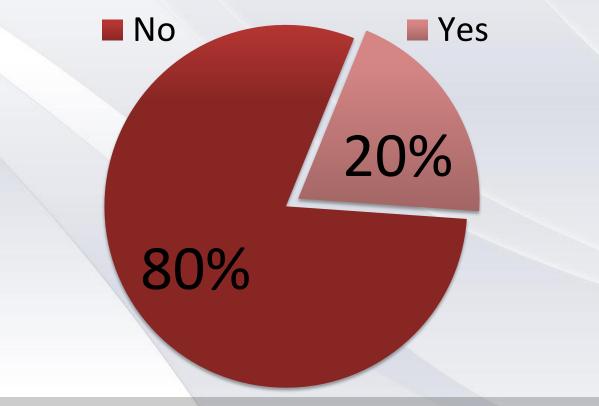
### FIRST RESULTS FOR VARAŽDIN school – attachment to teacher

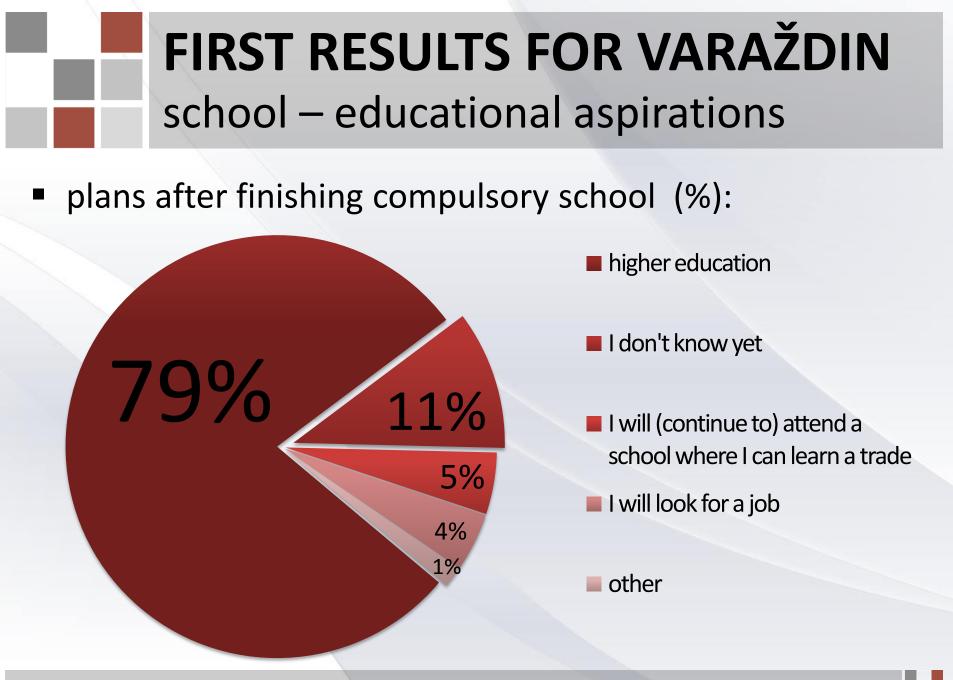
If child had to move would he/she miss their favourite teacher and how important is it to him/her how favourite teacher thinks about him/her? (%):



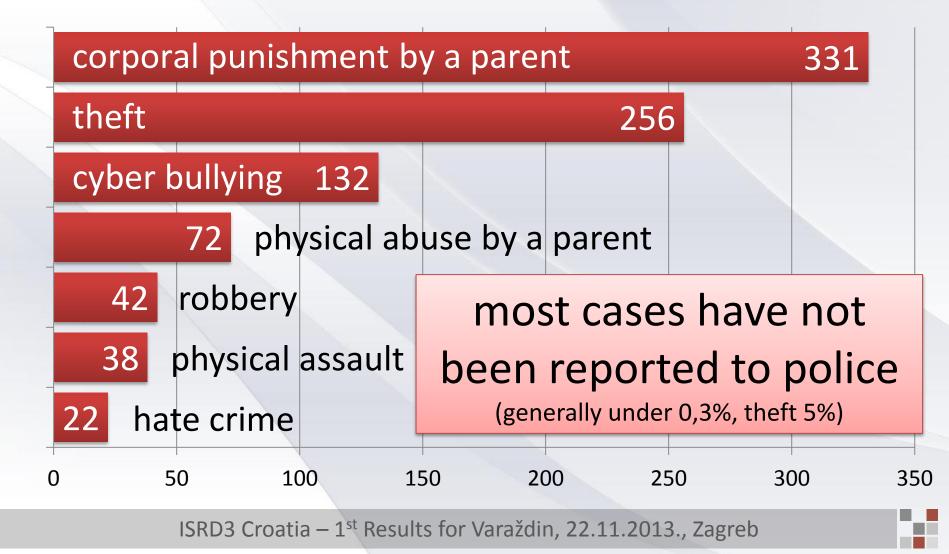
### FIRST RESULTS FOR VARAŽDIN school – unexcused absences

absence from school for at least a whole day without a proper reason in the <u>last 12 months</u>? (%):





### FIRST RESULTS FOR VARAŽDIN victimisation (lifetime prevalence)

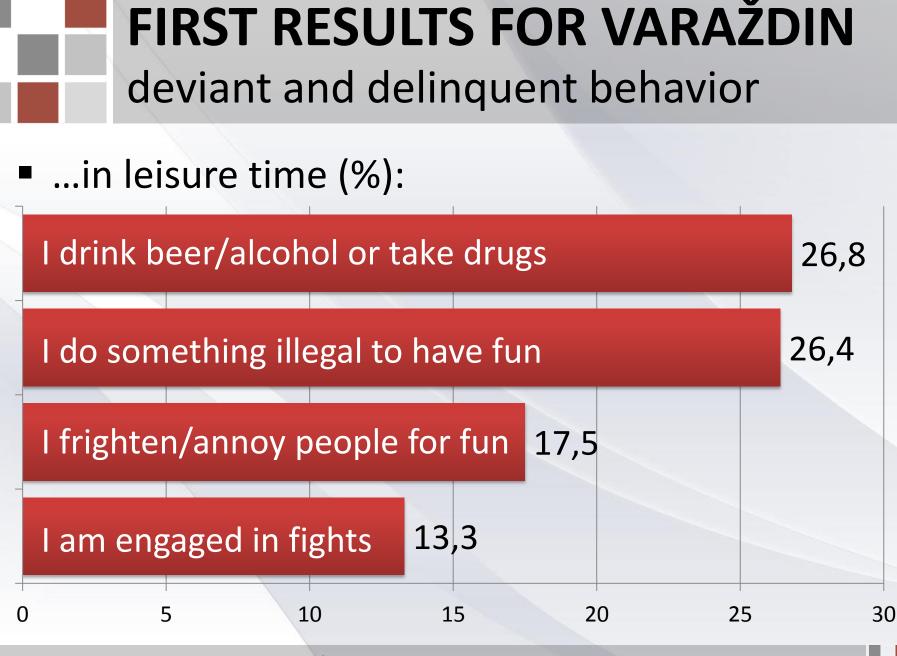


### **FIRST RESULTS FOR VARAŽDIN** victimisation – comparison with BECAN

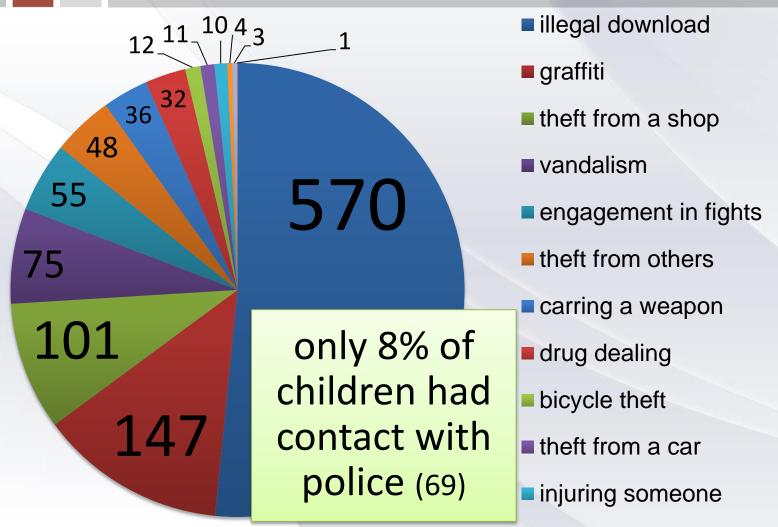
Findings of the BECAN study (data for 2010):

- 65,8% children experienced some sort of psychological aggression by a parent (shouting, yelling, ignoring, insulting)
- psychological abuse by a parent has been experienced by 21% of children (child has been told he/she would like him dead/ was never born)
- corporal punishment by a parent experienced by 41% of children (slap, hair pulling, etc.)
- physical abuse by a parent experienced by 23,6% of children
- ISRD3 → corporal punishment by a parent : 38,8%
- IRSD3 → physical abuse by a parent : 8,4% ←

Data source for BECAN: Ajduković, Ogresta & Sušac (2012): Prikaz konferencije. Ljetopis socijalnog rada 19 (1), ISRD3 Croatia – 1<sup>st</sup> Results for Varaždin, 22.11.2013., Zagreb 181-186



### FIRST RESULTS FOR VARAŽDIN deviant and delinquent behavior



### FIRST RESULTS FOR VARAŽDIN substance use (%)

1,3 0,6 82,5

majority of children admitted or would admit use of cannabis in the questionairre (85%)

alcohol

cannabis

soft drugs (LSD, speed)

hard drugs (heroine, cocaine)

### **IRSD3 CROATIA**

current situation and plans for 2014

### currently:

- descriptive analysis of Varaždin results
- Ind sweep of Zagreb study (December 2013)

### plans for 2014:

- analysis of study results
- Varaždin Zagreb comparison
  - theoretical questions
  - focused on needs of stakeholders
- comparison with other states
- publication of results

### THANK YOU FOR YOUR ATTENTION!

## BALKAN Control Control

### DISCUSSION WITH PARTICIPANTS

- questions and comments?
- school experiences in conducting ISRD3 study?
- focus of further data analysis?
- Interest in conducting ISRD3 study in Zagreb?